ERJ Express. Published on March 24, 2011 as doi: 10.1183/09031936.00177510

MANAGEMENT OF OCCUPATIONAL ASTHMA: CESSATION OR REDUCTION OF EXPOSURE? A SYSTEMATIC REVIEW OF AVAILABLE EVIDENCE

Olivier Vandenplas¹, Holger Dressel², Dennis Wilken³, Jacques Jamart⁴, Dick Heederik⁵, Piero Maestrelli⁶, Torben Sigsgaard⁷, Paul Henneberger⁸, and Xaver Baur³, on behalf of the ERS Task Force on the Management of Work-related Asthma^{*}

Authors' affiliation:

¹ Department of Chest Medicine, Mont-Godinne Hospital; *Université Catholique de Louvain*, Yvoir, Belgium;

² Institute and Outpatient Clinic for Occupational, Social and Environmental Medicine, Ludwig-Maximilians-University, München, Germany;

³ Institute for Occupational and Maritime Medicine, University Medical Center Hamburg-Eppendorf, Hamburg, Germany;

⁴ Scientific Support Unit, Mont-Godinne Hospital; *Université Catholique de Louvain*, Yvoir, Belgium;

⁵ Environmental Epidemiology Division, Institute for Risk Assessment Sciences (IRAS), University of Utrecht, Utrecht, The Netherlands);

⁶ Department of Environmental Medicine and Public Health, University of Padova, Padova, Italy;

⁷ Department of Environmental & Occupational Medicine, School of Public Health, University of Aarhus, Aarhus, Denmark.

⁸ Division of Respiratory Disease Studies, National Institute for Occupational Safety and Health, Centers for Disease Control and Prevention, Morgantown, WV, USA.

* Members of the ERS Task Force on the Management of Work-related Asthma:

Xaver Baur, Chair (Hamburg, Germany); Tor B Aasen (Bergen, Norway); Sherwood Burge (Birmingham, UK); Holger Dressel (Munich, Germany); Dick Heederik (Utrecht, The Netherlands); Paul K Henneberger (Morgantown, USA); Piero Maestrelli (Padova, Italy); Dennis Nowak (Munich, Germany); Evert Meijer (Utrecht, The Netherlands); Carrie A Redlich (New Haven, USA); Jos Rooijackers (Utrecht, The Netherlands); Vivi Schlünssen (Aarhus, Denmark); Torben Sigsgaard (Aarhus, Denmark); Olivier Vandenplas (Yvoir, Belgium); and Dennis Wilken (Hamburg, Germany)

<u>Correspondence</u>: Dr Olivier Vandenplas, Service de pneumologie, Cliniques Universitaires de Mont-Godinne, B-5530 Yvoir, Belgium. Fax: +32 81 42 33 52. Email: olivier.vandenplas@uclouvain.be

Running head: Reduction of exposure in occupational asthma

Funding: The work of the Task Force on the Management of Work-related Asthma was funded by the European Respiratory Society.

<u>Statement of interest</u>: None declared. The findings and conclusions in this report are those of the authors and do not necessarily represent the views of the National Institute for Occupational Safety and Health.

Word count body of manuscript: 3 438 words

ABSTRACT

<u>Background:</u> Reduction of exposure to sensitizing agents causing occupational asthma (OA) has been proposed as an alternative to total avoidance in order to minimize the adverse socio-economic impact of the condition.

<u>Objectives</u>: The aim of this systematic review was to compare the effects of these two management options on asthma and socio-economic outcomes.

<u>Methods</u>: A bibliographic search was conducted to identify studies examining the outcome of workers with OA after reduction or cessation of exposure to the causal agent.

<u>Results</u>: The changes in asthma symptoms and nonspecific bronchial hyperresponsiveness after reduction or cessation of exposure were respectively described in nine and five studies, respectively. The meta-analysis of pooled data showed that a reduction of exposure was associated with a lower likelihood of improvement (OR [95% CI]: 0.16 [0.03-0.91]) and recovery (OR: 0.30 [0.11-0.84]) of asthma symptoms and a higher risk of worsening of the symptoms (OR: 10.23 [2.97-35.28]) and NSBHR (OR: 5.65 [1.11-28.82]) as compared with complete avoidance of exposure.

<u>Conclusions</u>: This systematic review indicates that reduction of exposure cannot be routinely recommended as an alternative to cessation of exposure in the management of OA. However, further investigations are required before drawing evidence-based conclusions on the cost-effectiveness of this approach.

Abstract word count: 200 words

Keywords: Asthma, occupational disease

List of abbreviations

- FEV₁: Forced expiratory volume in one second
- NSBHR: Non-specific bronchial hyperresponsiveness
- OA: Occupational asthma

INTRODUCTION

Over the past few years, work-related asthma has increasingly been recognized as a public health concern due to its high prevalence [1]; approximately 15% of asthma in adults is attributable to the workplace environment [2]. In addition, work-related asthma significantly contributes to the global burden of asthma through its long-term respiratory health and socio-economic consequences [3, 4]. For immunologically-mediated occupational asthma (OA) (i.e. *'sensitizer-induced OA'* or *'allergic OA'* or *'OA with a latency period'*), the general therapeutic recommendation is to remove the affected workers from exposure to the causal agent [5, 6], since continued exposure may result in the worsening of symptoms, airway obstruction, and non-specific bronchial hyperresponsiveness (NSBHR) [7]. However, avoidance of exposure is associated with a substantial adverse socio-economic impact, because maintaining the affected worker at the same job after elimination of the hazard from the workplace or relocating of the worker to an unexposed job is often not feasible.

Recent clinical practice guidelines have acknowledged that the reduction of exposure may lead to an improvement or resolution of asthma and thus, could be considered an alternative to complete avoidance in order to minimize the socio-economic impact of OA when elimination of exposure is not feasible or unexposed jobs are not available [5, 6]. However, the long-term effectiveness and safety of this management option remain largely uncertain [7].

The objective of this systematic review was to analyze the available data comparing the long-term health and socio-economic outcome of subjects with OA after reduction or cessation of exposure to the aetiological agent. This review aimed at providing information to physicians, patients, employers, and policy makers based on the best available medical evidence.

METHODS

Bibliographic Search

Publications examining the outcome of OA after reduction of exposure to the causative agent were identified through a PubMed search of articles published in any language up to December 2009. This systematic analysis was completed as part of a general review of the best available evidence on the management of work-related asthma conducted by a Task Force of the European Respiratory Society. The strategy used for the electronic search is available as online material (Online supplement 1). Abstracts of the retrieved papers were carefully analyzed in order to identify original studies pertaining to the outcome of workers with "lower", "reduced", or "intermittent" exposures. The reference lists of relevant articles and previous systematic reviews [7, 8] were screened in order to identify any additional publications.

Selection Criteria

The review was restricted to studies that presented a direct comparison between the outcome of workers with immunologically-mediated OA who reduced their exposure and those who completely avoided exposure to the offending agent. The following exclusion criteria were applied: 1) studies of "irritant-induced asthma" and "work-exacerbated asthma"; 2) studies evaluating the clinical effects of a reduction of exposure (e.g. with personal protective equipment) during laboratory or workplace challenges; and 3) case reports, meeting abstracts, and review articles. When multiple studies assessed serially over time the same, or a portion of the same, cohort of workers with OA, the most recent report or the publication providing the most appropriate data was selected.

Data Collection and Analysis

Data were extracted using a standard record sheet by one reviewer and checked for completeness and accuracy by a second reviewer. The collected information pertained to the baseline demographic and clinical characteristics of the workers (sex, age, smoking status, atopy, severity of asthma); the agent(s) causing OA; the procedure used for diagnosing OA; the duration of exposure and asthma symptoms; the nature of the interventions (reduction vs. cessation of exposure); and the duration of the follow-up.

Considering the substantial heterogeneity of reported clinical and functional outcomes in follow-up studies of OA [7, 8], it was *a priori* decided to restrict the analysis to the outcome of asthma symptoms and NSBHR, which were categorized as "recovered", "improved", or "worsened" according to the criteria used in each study. Data pertaining to socio-economic outcomes (employment, loss of income, health-care costs, and quality of life) were also gathered when available. The methodological quality of the relevant studies was not formally assessed, but potential biases and confounding factors were recorded [9]. Because of the small number of available studies, no attempt was made to explicitly evaluate the effects of potential confounders, for example, demographic characteristics of the subjects at baseline, atopy, smoking habits, anti-asthma treatment, molecular-weight category of the agent, duration of exposure to the agent, and duration of follow-up.

The meta-analysis of the pre-determined outcomes (i.e. recovery, improvement, or worsening of asthma symptoms and NSBHR) was conducted using the MetaAnalyst Beta 3.13 software [10]. In this meta-analysis, 'recovery' was considered a subcategory of 'improvement' and was analysed either separately or combined with the 'improvement' group. The heterogeneity within the results of the studies was assessed using the Cochran Q test and was considered significant when the p value was <0.10. The results were summarized as the odds ratios (ORs) and 95% confidence intervals (95% CIs) for each outcome among workers who reduced exposure as compared with those who avoided exposure using either a fixed-effect or a random-effect model according to the presence of significant heterogeneity. The pooled prevalence estimates of each outcome after reduction or cessation of exposure were computed using a random-effect model. The draft evidence

report was reviewed by all members of the ERS Task Force on the Management of Workrelated Asthma.

RESULTS

Characteristics of Included Studies

The bibliographic search identified 114 publications, from which we selected 32 original studies pertaining to the outcome of "reduced exposure". Of these 32 publications, ten studies met the inclusion criteria and were included in the analysis (Table 1) [11-20]. Of the 32 initially retrieved studies pertaining to the outcome of "reduced exposure", 22-Twenty-two articles were excluded for the following reasons: 1) lack of a comparison group of workers who avoided exposure [21-27]; 2) comparison with asymptomatic workers who remained exposed to the offending agent [28]; 3) serial assessments of the same or a portion of the same cohort of workers with OA due to red cedar dust [13, 29-33], isocyanates [34], or persulphate salts [35]; 4) failure to provide appropriate data on the outcomes of patients who had "reduced exposure" [36-40], and 5) single case report [41].

Eight of the ten selected publications involved a longitudinal follow-up of patients recruited from specialized clinics [11-16, 18, 20], although the mode of selection of the participants and their participation rate were not clearly stated in four studies [12-15]. Two studies were retrospective surveys of patients whose functional parameters were not assessed before environmental interventions [17, 19]. The studies included 478 patients with OA (median sample size of the studies: 28; 25th-75th percentiles: 22-64); 186 patients (median per study: 18; 25th-75th percentiles: 8-26) had reduced exposure and 292 (median: 12; 25th-75th percentiles: 7-26) had avoided exposure to the causal agent. The most commonly identified causal agents (seven of ten publications) were low-molecular-weight agents, including isocyanates [12, 15, 16], colophony [11], red cedar dust [13], platinum salts [17], and persulphate salts [20], while only two studies involved a high-molecular-weight agent (i.e. natural rubber latex) [18, 19], and one study evaluated patients with OA caused by various agents, of which 90% were low-molecular-weight agents [14]. The diagnosis of OA was established by a positive specific inhalation test in seven studies [11, 13-16, 18, 20] or

the combination of a positive immunological test with functional assessments (i.e. specific inhalation challenge in the laboratory and/or monitoring of peak expiratory flow rates at work) [12, 17], or with a consistent clinical history [19].

The interventions aimed at reducing exposure are summarized in Table 1; none of the studies provided quantitative assessments of exposure before or after the intervention. The baseline characteristics of the workers who reduced exposure were compared to those of the workers who ceased exposure in five of the eight prospective follow-up studies [13, 15, 16, 18]. These comparisons provided inconsistent findings across the studies; reduction of exposure being associated either with a lower baseline FEV₁ [11], or a younger age and a shorter duration of exposure before intervention [15], or an older age and a longer duration of exposure [16], or less frequent treatment with inhaled corticosteroids [18], or a higher proportion of atopics [13]. The median or mean follow-up periods ranged from 14 to 63 months. Five studies did not compare the duration of follow-up in workers who reduced and those who avoided exposure [12, 14, 16, 17, 19]. The duration of the follow-up did not differ among the two groups in four studies [11, 13, 15, 18], while it was longer for the patients with reduced exposure in one study [20]. Changes in asthma medications during the follow-up period were described in four of ten studies [15, 16, 18, 20], and only one study reported on the changes in smoking habits [16].

Effects of Interventions on Asthma Symptoms

Nine publications described the outcome of asthma symptoms after reduction (179 patients) or cessation (283 patients) of exposure using the following categorization: complete resolution (nine studies, 462 patients), improvement (five studies, 164 patients), or worsening (five studies, 119 patients) (Table 2) [11-14, 16-20]. Most (six out of nine) of these studies relied on a qualitative assessment of the changes in asthma symptoms while only three studies used a quantified symptom score [16, 18]. Pisati et al. [16] analyzed the changes in asthma status using a score that combined symptoms, medications, and the changes in

FEV₁ and NSBHR (Table 2). The study by Vandenplas et al. [18] reported the median values of an asthma severity score that was derived from the frequency of asthma symptoms, the need for asthma medications, and hospital admissions, but also provided the proportion of patients who recovered from their asthma, as defined by the absence of symptoms and anti-asthma medication. Munoz et al. [20] graded asthma severity according to the criteria proposed by the Global Initiative for Asthma guidelines.

The meta-analysis of the pooled data (Table 3) showed that the reduction of exposure was associated with a lower likelihood of improvement (OR [95% CI]: 0.16 [0.03-0.91]) and recovery (OR [95% CI]: 0.30 [0.11-0.84]) from asthma symptoms and a higher risk of symptom worsening (OR [95% CI]: 10.23 [2.97-35.28]) as compared with avoidance of exposure (Figure 1).

Effects of Interventions on Non-specific Bronchial Hyperresponsiveness

Five studies evaluated the changes in NSBHR after reduction (44 patients) or cessation (66 patients) of exposure (Table 4) [11, 12, 15, 18, 20]. The level of NSBHR was assessed using various methods; the five publications stated the threshold concentration or dose of a pharmacological agent (i.e. acetylcholine, histamine, or methacholine) to achieve a specified bronchial response that was considered as reflecting a level of NSBHR in the asthmatic range. Recovery from NSBHR was considered when these threshold concentrations or doses exceeded the cut-off values for asthma at the follow-up assessment (Table 4). The magnitude of the change in the concentration or dose of pharmacological agent at follow-up assessment that was considered as being significant was not clearly stated in two studies and was assigned a threshold value of one doubling concentration or dose [11, 12].

The meta-analysis of changes in NSBHR (Table 3) revealed that reduction of exposure was associated with a significantly higher risk of NSBHR worsening (OR [95% CI]: 5.65 [1.11-28.82]) as compared with cessation of exposure (Figure 2).

Socio-economic Outcomes

Five of the ten publications [11, 14, 15, 18, 19] provided some socio-economic information, but the employment status at the follow-up visit was clearly stated in only two studies of workers with OA caused by colophony [11] and natural rubber latex gloves [18]. These studies revealed that the proportion of currently employed workers was significantly higher among those who reduced exposure (8/8 in colophony-induced OA and 20/20 in latex-induced OA) as compared to those who avoided exposure (7/20 in colophony-induced OA, p=0.004 and 9/16 in latex-induced OA, p=0.003). The study by Vandenplas et al. [18] reported that a major loss of income was more frequent in subjects with latex-induced OA who ceased exposure to latex (9/16) than in subjects who remained exposed to reduced levels of latex (3/20, p=0.023). The median actual reduction in earnings was 20% from the initial value (25th-75th percentiles: 0-51%) after avoidance of exposure and 0% (25th-75th percentiles: 0-16%, p=0.038) after the reduction of exposure. Asthma-related quality of life at the follow-up visit did not differ between the two groups.

DISCUSSION

Findings

This meta-analysis of ten studies including 478 subjects with OA showed that reducing exposure to the causal agent was associated with a lower likelihood of improvement and recovery of asthma symptoms and a higher risk of worsening of symptoms and NSBHR as compared with complete avoidance of exposure. These findings do not provide sufficient evidence for using exposure reduction as a management option in patients with OA and they further support the statements that reduction of exposure "is not always effective" [5] and that "there is little evidence for using this approach" [6]. The systematic review on the management of OA by Beach and co-workers [7] examined the outcome of symptoms [11, 12, 17, 18, 22, 23, 26, 27, 41], medications [11, 12, 18, 23, 35], FEV₁, [11, 12, 18], and NSBHR [11, 12, 18] after the reduction of exposure in studies published up to 2004. The authors concluded that the majority of the studies on subjects who reduced exposure reported the following: some improvement in asthma symptoms; no clear pattern of changes in medication use; an improvement in FEV_1 over time in less than half of the studies; and there were insufficient data (improvement in one of three studies) to draw conclusions about the changes in NSBHR. In contrast to Beach and co-workers, we deliberately opted to restrict our review to publications that allowed for a direct comparison between workers who reduced and those who avoided exposure to the offending agent. Moreover, we analyzed the changes in symptoms and NSBHR after the interventions in a simple, categorical manner (i.e. recovery, improvement, and worsening) as proposed by Rachiotis and co-workers in their systematic review of the outcome of OA after avoidance of exposure [8]. Six [22, 23, 26, 27, 35, 41] of the ten studies [11, 12, 17, 18, 22, 23, 26, 27, 35, 41] on workers with reduced exposure in the review by Beach and co-workers [7] were excluded from our analysis because they did not match our pre-defined inclusion criteria. On the other hand, we analyzed six studies [13-16, 19, 20] that were not included in the review of Beach and coworkers [7]. Noticeably, the cohorts of workers who avoided exposure that were selected in our review did not differ from those examined by Rachiotis and co-workers [8]. The rates of symptoms and NSBHR recovery after cessation of exposure that were found in our review (38%, 95% CI: 29-48% and 29%, 95% CI: 10-59%, respectively) were similar to those reported by Rachiotis and co-workers (32%, 95% CI 26-38% and 27%, 95% CI: 21-34%) [8].

Very few studies provided analyzable information on socio-economic outcomes. Two studies found that the reduction of exposure resulted in a lower rate of unemployment than the avoidance of exposure [11, 18]. Accordingly, it remains uncertain whether reducing exposure results in a lower socio-economic impact than complete avoidance of exposure.

Limitations

A number of methodological weaknesses of this systematic review should be carefully considered before drawing definitive conclusions for clinical practice. First, available studies have a high – though unquantifiable – potential for selection bias since all publications were observational follow-up studies where the rationale for the intervention decision (i.e. reduction vs. avoidance of exposure) was largely unknown. Noticeably, the proportion of subjects who avoided exposure was markedly higher as compared to those who reduced exposure in most studies involving low-molecular-weight agents (i.e. 2.3 to 3.2-fold higher) [11-14, 16, 20]. By contrast, reduction of exposure was a more common intervention than avoidance (i.e. 1.2 to 5.0-fold more common) only for workers with OA due to latex [18, 19] and platinum [17]. This suggests that the outcome of reducing exposure has been mainly investigated in some specific work environments and that the observed effects may not be extrapolated to other settings. In addition, it is possible to speculate that subjects with more severe asthma had the tendency to avoid rather than reduce exposure to the causal agent. In the five studies comparing the baseline clinical data of the subjects, there was no clear indication that those who reduced exposure to the causal agent had a less severe asthma than those who avoided exposure [11, 13, 15, 16, 18], with the exception of the study by Vandenplas et al., in which the subjects who ceased exposure to latex allergens were more frequently treated with inhaled corticosteroids than those who reduced exposure [18]. Beach and co-workers compared the baseline FEV₁ in cohorts of subjects with OA who continued or avoided exposure and concluded that lung function at diagnosis was not associated with exposure status during follow-up [7]. However, it should be acknowledged that prospective randomized controlled trials of the effectiveness of various management approaches will never be conducted due to ethical considerations.

Second, information regarding "baseline" workplace exposures, the interventions taken to reduce exposures, and the effectiveness of such interventions was very limited. None of the included studies relied on quantitative exposure assessments to document reduction of exposure, although quantifying the reduction of exposure may be difficult due to the day-today variability in the level of exposure in most workplaces. Nevertheless, the interventions aimed at reducing exposure to asthmagens, such as the use of personal protective equipment, engineering changes to the workplace, or the relocation of the worker to area or job with decreased exposure, were in most cases, not clearly described. Therefore, it was not possible to take into account the actual magnitude of the reduction in the level of exposure achieved in each cohort. In addition, none of the interventions were based on an *a priori* definition of what should be a biologically relevant reduction of exposure.

Third, significant between-study heterogeneity was observed for both studied outcomes, with the exception of symptom worsening and changes in the level of NSBHR. Included studies were very heterogeneous in their sample size, methods of assessment, and outcome reporting. Therefore, it was not possible to control for potential confounders, such as atopic status, history of asthma pre-existing to the causal exposure, the duration of symptoms before the intervention, and changes in smoking habits and asthma treatment during the follow-up period. There was also considerable within-study heterogeneity since available studies included workers with very different types of exposure to the same agent,

for instance workers exposed to various types of isocyanates in different industries [12, 16]. In addition, most of the studies did not use standardized, validated instruments for assessing the severity or control of asthma symptoms and their impact on quality of life.

Finally, the major limitation of this review relates to the low generalisability of its findings. Thus, it was not possible to separately analyze the outcome of the interventions according to the nature of the causal agents since most of available publications (i.e. eight out of ten cohorts) involved populations exposed to low-molecular-weight agents. Furthermore, studies pertaining to high-molecular-weight agents were restricted to natural rubber latex gloves. For instance, a large majority of the studies reporting on the improvement of asthma symptoms (Figure 1, middle panel) [11, 12, 14, 16, 19, 20] and the worsening of symptoms [14, 16, 19, 20] and NSBHR [11, 12, 15, 20] assessed populations with OA due to LMW agents, mainly isocyanates (Figure 1, lower panel and Figure 2, lower panel). Visual inspection of Forest plots for symptom recovery (Figures 1, upper panel) suggests that the difference between the effects of reduction and avoidance of exposure on asthma symptoms was less in workers exposed to agents acting through an IgE-mediated mechanism (i.e. latex and platinum salts) [17-19].

Conclusions

This systematic review of available evidence found that reduction of exposure to agents causing OA is associated with in a less beneficial effect on asthma outcome than complete avoidance. These findings indicate that the reduction of exposure cannot be routinely advocated as an alternative to the cessation of exposure. However, the limited quality of available studies prevents us from drawing definitive conclusion on the effectiveness and safety of reducing exposure to occupational asthmagens. Moreover, there is insufficient data to compare the socio-economic consequences of these two management approaches. There is a clear need for further investigation of the cost-effectiveness of the different management options of OA caused by various agents through prospective & large-

scale studies based on outcomes that have been validated for the evaluation of asthma and quantitative evaluation of interventions aimed at reducing exposure.

Reference	Country	Agent	Design	Intervention	No. of subjects	Duration of follow-up (months)
Burge PS, 1982[11]	UK	Colophony	Longitudinal follow-up. Clinic-based.	Alternative job in the same factory	28	Mean: 27-29; Range: 12-45
Rosenberg N, 1987[12]	France	lsocyanates (various types)	Longitudinal follow-up. Clinic-based.	Alternative job with intermittent exposure (n=4) or same job with improved conditions (n=3)	27	Mean:17; Range: 1-66
Chan-Yeung M, 1987[13]	Canada	Red cedar	Longitudinal follow-up. Clinic-based.	Alternative area or job with intermittent exposure	178	Mean: 48
Moscato G, 1993[14]	Italy	Various (90% LMW agents)	Longitudinal follow-up. Clinic-based.	Alternative job with intermittent exposure	25	Mean: 14, SE: 2
Paggiaro PL, 1993[15]	Italy	lsocyanates (TDI)	Longitudinal follow-up. Clinic-based.	Alternative area with occasional exposure (less than once a week for less than 15 min)	16	Median: 48; Range:18-73
Pisati G, 1993[16]	Italy	lsocyanates (TDI)	Longitudinal follow-up. Clinic-based.	Alternative area with intermittent exposure; 15/17 subjects used personal protective equipments (paper mask or cartridge respirator)	60	Mean: 60; SD: 7
Merget R, 1999[17]	Germany	Platinum salts	Retrospective cross- sectional cohort study. Clinic-based.	Alternative job in the production building but not directly involved in production or outside of the production building	74	Median: 54; 25 th -75 th percentiles: 23- 84
Vandenplas O, 2002[18]	Belgium	Latex	Longitudinal follow-up. Clinic-based.	Exposure to less than 20 pairs of powdered latex gloves per week in the vicinity or only low-allergen sterile latex gloves used together with latex-free examination gloves.	36	Median: 56; Range: 12-92.
Bernstein DI, 2003[19]	USA	Latex	Retrospective study of subjects recruited by advertisement	Switch to non-latex gloves (n=19) but indirect exposure from co-workers using powdered latex gloves in 12 subjects; area transfer in 1 subject.	24	Mean: 47
Munoz X, 2008 [20]	Spain	Persulfate salts	Longitudinal follow-up. Clinic-based.	Same job but no direct contact with persulfate salts	10	Mean 63; SD: 19; Range: 39-101.

Table 1. Description of Included Studies

Legend: LMW = low molecular weight.

Reference	Agont	Rec	luction of expos	sure	Ces	sation of exposi	ure
Reference	Agent	Recovered	Improved*	Worse	Recovered	Improved*	Worse
Burge PS, 1982[11]	Colophony	1/8	6/8	NA	4/20	20/20	0/20
Rosenberg N, 1987[12]	Isocyanates	0/7	4/7	2/7	10/20	14/20	NA
Chan-Yeung M, 1987[13]	Red cedar	0/42	NA	NA	55/136	NA	NA
Moscato G, 1993[14]	Various	0/7	4/7	0/7	9/18	18/18	0/18
Pisati G, 1993[16]	Isocyanates	0/17†	0/17	13/17	12/43†	22/43	5/43
Merget R, 1999[17]	Platinum salts	25/55	NA	NA	10/19	NA	NA
Vandenplas O, 2002[18]	Latex	4/20	NA	NA	3/16	NA	NA
Bernstein DI, 2003[19]	Latex	20/20	20/20	0/20	4/4	4/4	0/4
Munoz X, 2008[20]	Persulfate salts	0/3	NA	0/3	2/7	NA	0/7
Pooled estimat	e:	50/179 17.6% (5.9-42.0%)	34/59 60.1% (23.7-87.9%)	15/54 20.6% (3.8-63.5%)	109/283 38.2% (29.1-48.1%)	78/105 81.4% (55.2-94.0%)	5/92 8.8% (4.2-17.3%)

Table 2. Reported Outcome of Asthma Symptoms

Legend: NA = not available.

*: subjects with improved asthma symptoms including those who recovered;

[†]: Changes in asthma status were defined by a combination of parameters: (1) recovery = no symptoms, no medication for the past 12 months, normal FEV₁ and absence of NSBHR; (2) improvement or deterioration = significant change in symptom score (>1 grade on a 0-4 scale) or medication score (>1 grade on a 0-4 scale) together with a significant change in FEV₁ (>10% from initial value) or NSBHR (change in the dose of methacholine causing a 15% fall in FEV1 >1 doubling dose).

Outcom	•	Test for	Reduction vs. cessation of exposure to the causal agent			
Outcom	e	heterogeneity	Fixed effect model OR (95% CI))	Random effect model OR (95% CI)		
	Recovery	p=0.037	NC	0.30 (0.11-0.84)		
<u>Asthma symptoms:</u>	Improvement	p=0.001	NC	0.16 (0.03-0.91)		
			10.23 (2.97-	4.00 (0.42-		
	Worsening	p=0.114	35.28)	37.80)		
	Recovery	p=0.304	0.60 (0.18-2.00)	0.59 (0.15-2.30)		
<u>Non-specific</u> <u>bronchial</u>	Improvement	p=0.050	NC	0.50 (0.11-2.19)		
hyperresponsiveness:		0.004	5.65 (1.11-	5.65 (1.11-		
	Worsening	p=0.884	28.82)	28.82)		

Table 3. Meta-analysis of the Impact of Cessation and Reduction of Exposure onAsthma Symptoms and Non-specific Bronchial Hyperresponsiveness

<u>Legend</u>: NC = not computed due to the presence of significant heterogeneity.

Table 4. Reported Outcome of Non-specific Bronchial Hyperresponsiveness

		Assessment of NSBHR: cut-off	Redu	Reduction of exposure	sure	Cess	Cessation of exposure	sure
Reference	Agent	values for asthma and significant improvement	NSBHR recovered ¥	NSBHR improved*	NSBHR worse	NSBHR recovered	NSBHR improved*	NSBHR worse
Burge PS, 1982[11]	Colophony	H PC ₂₀ <32 mg/ml; >1 doubling concentration†	1/8	2/8	1/8	9/20	11/20	0/20
Rosenberg N, 1987[12]	lsocyanate s	A PC ₁₅ <0.1 mg/ml; >1 doubling concentration†	0/6	9/0	2/6	0/14	5/14	1/14
Paggiaro PL, 1993[15]	lsocyanate s	M PD ₂₀ <1 mg; >1 doubling dose	3/7	4/7	0/7	3/9	5/9	6/0
Vandenplas O, 2002[18]	Latex	H PC ₂₀ <16 mg/ml; >3-fold increase in PC ₂₀	1/20	15/20	NA	0/16	8/16	NA
Munoz X, 2008 [20]	Persulfate salts	M PC ₂₀ <8 mg/ml; >3.2-fold increase in PC ₂₀	6/0	0/3	1/3	5/7	6/7	0/7
	Pooled estimate:	e	5/44 15.5% (5.7- 35.5%)	21/44 39.1% (14.7- 70.5%)	4/24 21.4% (8.5- 44.2%)	17/66 28.8% (10.1- 59.3%)	35/66 51.9% (39.3- 64.2%)	1/50 5.2% (1.5- 16.4%)
Legend: A = acetylch	bline; CU = cumula	Legend: A = acetylcholine; CU = cumulative unit; H = histamine; M = methacholine; NA = not available; NSBHR = non-specific bronchial hyperresponsiveness; PC/PD	nethacholine; NA =	= not available; NSI	BHR = non-spec	ific bronchial hyper	rresponsiveness; P	C/PD

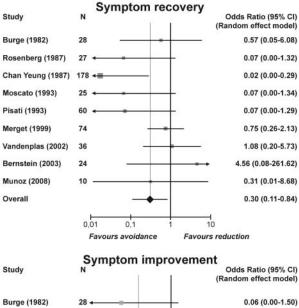
15-20 = concentration of the pharmacological agent inducing a 15 or 20% fall in forced expiratory volume in one second; PD₅₀ sG_{aw} = concentration of the pharmacological agent inducing a 50% decrease in specific airway conductance.
*: Subjects with improved non-specific bronchial hyperresponsiveness including those who recovered;

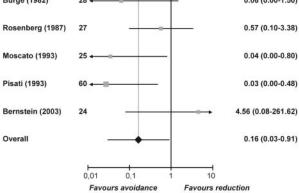
†: Threshold value for a significant change assigned by the authors. ¥: Recovery from NSBHR was considered when the concentration or dose of the pharmacological agent inducing the specified functional change exceeded the cut-off value for asthma at the follow-up assessment.

LEGEND TO FIGURES

Figure 1

Forest plot of the comparison of the outcome of asthma symptoms: Recovery (upper panel), improvement (middle panel), and worsening (lower panel).





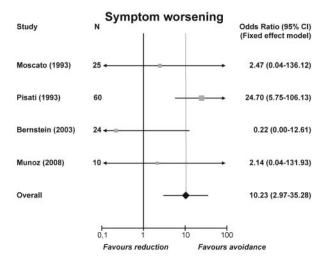
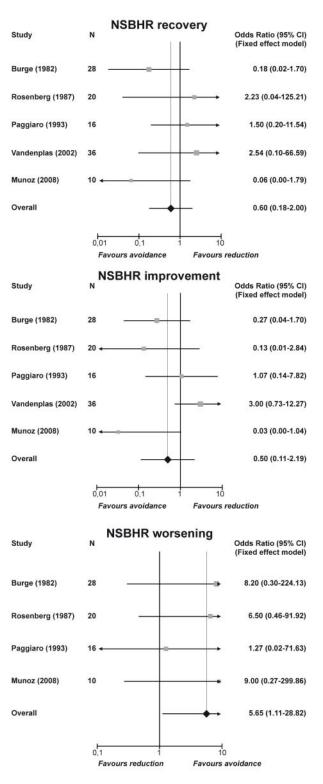


Figure 2

Forest plot of the comparison of the outcome of non-specific bronchial hyperresponsiveness: Recovery (upper panel), improvement (middle panel), and worsening (lower panel). NSBHR = non-specific bronchial hyperresponsiveness.



REFERENCES

- Bousquet J, Kiley J, Bateman ED, Viegi G, Cruz AA, Khaltaev N, Ait Khaled N, Baena-Cagnani CE, Barreto ML, Billo N, Canonica GW, Carlsen KH, Chavannes N, Chuchalin A, Drazen J, Fabbri LM, Gerbase MW, Humbert M, Joos G, Masjedi MR, Makino S, Rabe K, To T, Zhi L. Prioritised research agenda for prevention and control of chronic respiratory diseases. Eur Respir J. 2010;36:995-1001.
- 2 Toren K, Blanc PD. Asthma caused by occupational exposures is common a systematic analysis of estimates of the population-attributable fraction. BMC pulmonary medicine. 2009;9:7.
- 3 Vandenplas O, Toren K, Blanc PD. Health and socioeconomic impact of work-related asthma. Eur Respir J. 2003;22:689-97.
- 4 Miedinger D, Malo JL, Ghezzo H, L'Archeveque J, Zunzunegui MV. Factors influencing duration of exposure with symptoms and costs of occupational asthma. Eur Respir J. 2010;36:728-34.
- 5 Nicholson PJ, Cullinan P, Taylor AJ, Burge PS, Boyle C. Evidence based guidelines for the prevention, identification, and management of occupational asthma. Occup Environ Med. 2005;62:290-9.
- 6 Tarlo SM, Balmes J, Balkissoon R, Beach J, Beckett W, Bernstein D, Blanc PD, Brooks SM, Cowl CT, Daroowalla F, Harber P, Lemiere C, Liss GM, Pacheco KA, Redlich CA, Rowe B, Heitzer J. Diagnosis and management of work-related asthma: American College Of Chest Physicians Consensus Statement. Chest. 2008;134:1S-41S.
- 7 Beach J, Rowe BH, Blitz S, Crumley E, Hooton K, Russell K, C. S. Diagnosis and management of occupational asthma. Evidence Report/Technology Assessment Number 129 US Department of Health and Human Services, Agency for Healthcare Research and Quality, Rockville, MD 20850 AHRQ Publication No 06-E003-2 Available at: wwwahrqgov. 2005.
- 8 Rachiotis G, Savani R, Brant A, MacNeill SJ, Newman Taylor A, Cullinan P. Outcome of occupational asthma after cessation of exposure: a systematic review. Thorax.
 2007;62:147-52.
- 9 Nicholson PJ. How to undertake a systematic review in an occupational setting. Occup Environ Med. 2007;64:353-8, 03.
- 10 Wallace BC, Schmid CH, Lau J, Trikalinos TA. Meta-Analyst: software for meta-analysis of binary, continuous and diagnostic data. BMC Med Res Methodol. 2009;9:80.
- 11 Burge PS. Occupational asthma in electronics workers caused by colophony fumes: follow-up of affected workers. Thorax. 1982;37:348-53.

- 12 Rosenberg N, Garnier R, Rousselin X, Mertz R, Gervais P. Clinical and socioprofessional fate of isocyanate-induced asthma. Clin Allergy. 1987;17:55-61.
- 13 Chan-Yeung M, MacLean L, Paggiaro PL. Follow-up study of 232 patients with occupational asthma caused by western red cedar (Thuja plicata). J Allergy Clin Immunol. 1987;79:792-6.
- 14 Moscato G, Bertoletti R, Biscaldi G, Dellabianca A, Niniano R, Colli MC. Occupational asthma: fate and management after the diagnosis. G Ital Med Lav. 1993;15:27-31.
- 15 Paggiaro PL, Vagaggini B, Dente FL, Bacci E, Bancalari L, Carrara M, Di Franco A, Giannini D, Giuntini C. Bronchial hyperresponsiveness and toluene diisocyanate. Longterm change in sensitized asthmatic subjects. Chest. 1993;103:1123-8.
- 16 Pisati G, Baruffini A, Zedda S. Toluene diisocyanate induced asthma: outcome according to persistence or cessation of exposure. Br J Ind Med. 1993;50:60-4.
- 17 Merget R, Schulte A, Gebler A, Breitstadt R, Kulzer R, Berndt ED, Baur X, Schultze-Werninghaus G. Outcome of occupational asthma due to platinum salts after transferral to low-exposure areas. Int Arch Occup Environ Health. 1999;72:33-9.
- 18 Vandenplas O, Jamart J, Delwiche JP, Evrard G, Larbanois A. Occupational asthma caused by natural rubber latex: outcome according to cessation or reduction of exposure. J Allergy Clin Immunol. 2002;109:125-30.
- 19 Bernstein DI, Karnani R, Biagini RE, Bernstein CK, Murphy K, Berendts B, Bernstein JA, Bernstein L. Clinical and occupational outcomes in health care workers with natural rubber latex allergy. Ann Allergy Asthma Immunol. 2003;90:209-13.
- 20 Munoz X, Gomez-Olles S, Cruz MJ, Untoria MD, Orriols R, Morell F. [Course of bronchial hyperresponsiveness in patients with occupational asthma caused by exposure to persulfate salts]. Arch Bronconeumol. 2008;44:140-5.
- 21 Wang JD, Huang PH, Lin JM, Su SY, Wu MC. Occupational asthma due to toluene diisocyanate among velcro-like tape manufacturers. Am J Ind Med. 1988;14:73-8.
- 22 O'Donnell TV, Welford B, Coleman ED. Potroom asthma: New Zealand experience and follow-up. Am J Ind Med. 1989;15:43-9.
- 23 Banks DE, Rando RJ, Barkman HW, Jr. Persistence of toluene diisocyanate-induced asthma despite negligible workplace exposures. Chest. 1990;97:121-5.
- 24 Grammer LC, Shaughnessy MA, Henderson J, Zeiss CR, Kavich DE, Collins MJ, Pecis KM, Kenamore BD. A clinical and immunologic study of workers with trimelliticanhydride- induced immunologic lung disease after transfer to low exposure jobs. Am Rev Respir Dis. 1993;148:54-7.
- 25 Douglas JD, McSharry C, Blaikie L, Morrow T, Miles S, Franklin D. Occupational asthma

caused by automated salmon processing. Lancet. 1995;346:737-40.

- 26 Smith TA, Patton J. Health surveillance in milling, baking and other food manufacturing operations--five years' experience. Occup Med (Lond). 1999;49:147-53.
- 27 Grammer LC, Shaughnessy MA, Kenamore BD. Clinical and immunologic outcome of 42 individuals with trimellitic anhydride-induced immunologic lung disease after transfer to low exposure. Allergy Asthma Proc. 2000;21:355-9.
- 28 Soyseth V, Kongerud J, Aalen OO, Botten G, Boe J. Bronchial responsiveness decreases in relocated aluminum potroom workers compared with workers who continue their potroom exposure. Int Arch Occup Environ Health. 1995;67:53-7.
- 29 Chan-Yeung M. Fate of occupational asthma. A follow-up study of patients with occupational asthma due to Western Red Cedar (Thuja plicata). Am Rev Respir Dis. 1977;116:1023-9.
- 30 Chan-Yeung M, Lam S, Koener S. Clinical features and natural history of occupational asthma due to western red cedar (Thuja plicata). Am J Med. 1982;72:411-5.
- 31 Côté J, Kennedy S, Chan-Yeung M. Outcome of patients with cedar asthma with continuous exposure. Am Rev Respir Dis. 1990;141:373-6.
- Marabini A, Dimich-Ward H, Kwan SY, Kennedy SM, Waxler-Morrison N, Chan-Yeung M. Clinical and socioeconomic features of subjects with red cedar asthma. A follow-up study. Chest. 1993;104:821-4.
- 33 Lin FJ, Dimich-Ward H, Chan-Yeung M. Longitudinal decline in lung function in patients with occupational asthma due to western red cedar. Occup Environ Med. 1996;53:753-6.
- 34 Paggiaro PL, Loi AM, Rossi O, Ferrante B, Pardi F, Roselli MG, Baschieri L. Follow-up study of patients with respiratory disease due to toluene diisocyanate (TDI). Clin Allergy. 1984;14:463-9.
- 35 Munoz X, Cruz MJ, Orriols R, Bravo C, Espuga M, Morell F. Occupational asthma due to persulfate salts: diagnosis and follow-up. Chest. 2003;123:2124-9.
- 36 Moscato G, Dellabianca A, Perfetti L, Brame B, Galdi E, Niniano R, Paggiaro P. Occupational asthma: a longitudinal study on the clinical and socioeconomic outcome after diagnosis. Chest. 1999;115:249-56.
- Piirila PL, Nordman H, Keskinen HM, Luukkonen R, Salo SP, Tuomi TO, Tuppurainen M.
 Long-term follow-up of hexamethylene diisocyanate-, diphenylmethane diisocyanate-, and toluene diisocyanate-induced asthma. Am J Respir Crit Care Med. 2000;162:516-22.
- 38 De Zotti R, Muran A, Negro C. [Follow-up of allergic symptoms in a group of health workers sensitized to latex]. Med Lav. 2000;91:53-60.

- Visentin A, Fedeli U, Zanetti C, Marcer G, Bordin A, Zedda L, Dal Borgo D, Maestrelli P.
 [Follow-up of latex-induced occupational asthma]. G Ital Med Lav Ergon. 2003;25
 Suppl:190-1.
- 40 Bussetti A, Folletti I, Armadori M, Giovannelli G, Paolocci G, Siracusa A. [Latex allergy in hospital workers--follow-up of symptomatic subjects]. G Ital Med Lav Ergon. 2007;29:418-20.
- 41 Harries MG, Burge PS, Samson M, Taylor AJ, Pepys J. Isocyanate asthma: respiratory symptoms due to 1,5-naphthylene di- isocyanate. Thorax. 1979;34:762-6.

ONLINE REPOSITORY MATERIAL

1. Bibliographic search strategy

1. ("Asthma"[Mesh] OR "Hypersensitivity"[Mesh]) AND ("Occupational exposure"[Mesh] OR "Occupational Diseases"[Mesh] OR "occupational"[all]) AND (("reduction"[all] OR "reduced"[all] OR "reducing"[all] OR "limitation"[all] OR "limited"[all]) AND "exposure"[all]) AND ("Prognosis"[Mesh] OR "Outcome Assessment (Health Care)"[Mesh] OR "Outcome and Process Assessment (Health Care)"[Mesh] OR "Follow-Up Studies"[Mesh] OR "Quality of Life"[Mesh] OR "outcome"[all] OR "prognosis"[all] OR "prognostic value"[all] OR "followup"[all] OR "time factors"[Mesh]) AND "humans"[MeSH Terms] AND "adult"[MeSH Terms] NOT "infant"[Mesh]).

("Occupational Exposure"[Mesh] OR "Occupational Diseases"[Mesh] OR
 "Occupational"[all] OR "work related"[all] OR "work aggravated"[All] OR "Workplace"[All] OR
 "work site"[All] OR "occupational agent"[all] OR "Job"[All]) AND ("prognosis"[Mesh] OR
 "Outcome and Process Assessment (Health Care)"[Mesh] OR "Quality of Life"[Mesh] OR
 "outcome"[all] OR "prognosis"[all] OR "prognostic value"[all] OR "follow-up studies"[Mesh]
 OR "Controlled Clinical Trial "[Publication Type]) AND ("Threshold Limit Values"[Mesh] OR
 "exposure reduction"[all] OR "reduced exposure"[all] OR "engineering control"[all] OR
 "relocation"[all] OR "prevention and control "[Subheading] OR "exposure avoidance"[all] OR
 "exposure cessation"[all] OR "exposure control"[all]) AND ("Asthma"[Mesh] OR
 "Hypersensitivity"[Mesh] OR "Hypersensitivity, Immediate"[Mesh]) AND ("humans"[MeSH Terms] AND "adult"[MeSH Terms]).

<u>Note</u>: The search strategy 2 was intended to incorporate different interventions that can be implemented for reducing exposure (i.e. "engineering control", "relocation", "prevention and control", and "Threshold Limit Values") and to broaden the identification of occupational asthma by introducing the terms "work related" and "work-aggravated".